

Framing Remarks

Ruby Fayorsey ICAP- New York

HIVE Launch Meeting

December 4-6, 2024 | Johannesburg, South Africa







Good News – Several PrEP Options for Women


Daily
Oral PrEP

Monthly
Dapiverine
Vaginal Ring

Every 2 months
Injectable
LA-cabotegravir

Every 6 months Injectable Lenacapavir





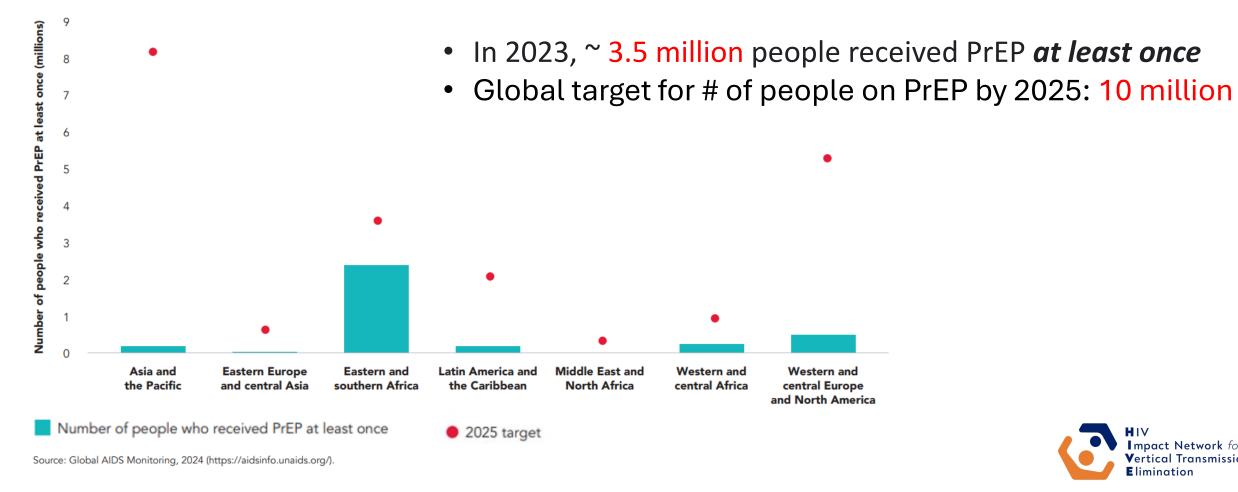






Despite PrEP Advances, We Are Far Short of **Global Targets**

Number of people who used oral pre-exposure prophylaxis (PrEP) at least once in 2023, by region, and 2025 target





Underlying Factors for New HIV Infections Among Children (2023)



Percentage

- Mother acquired HIV during pregnancy or breastfeeding
- Mother did not received ART during pregnancy or breastfeeding

Mother did not continue ART during pregnancy or breastfeeding

Impact Network for Vertical Transmission

Elimination

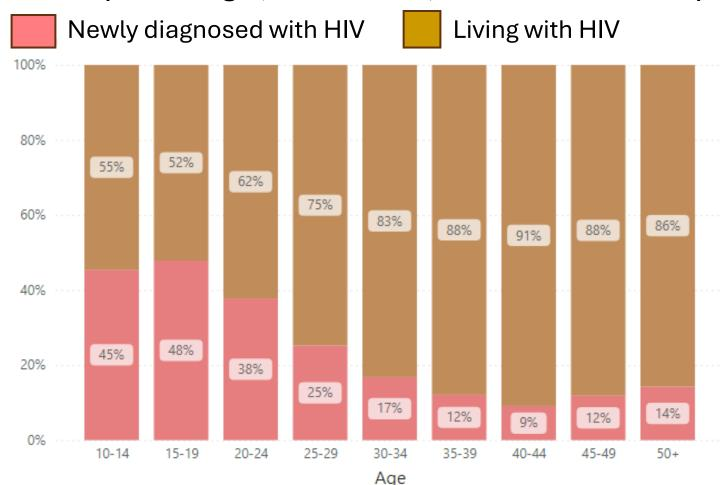
Mother did not achieve viral suppression



Adolescent Girls and Young Women Receiving HIV Diagnosis at First ANC Visit

- 4000 adolescent girls and young women (15-24 years) acquired HIV every week in 2023
- 77% in sub-Saharan
 Africa
- Risk is 5X that of their male counterparts

Pregnant women newly diagnosed with HIV and Living with HIV at first ANC visit (ICAP-Insight, Oct 23-Jul 24, 1721 Health facilities)



Risk-Based or Universal Offer of PrEP During Pregnancy and Breastfeeding

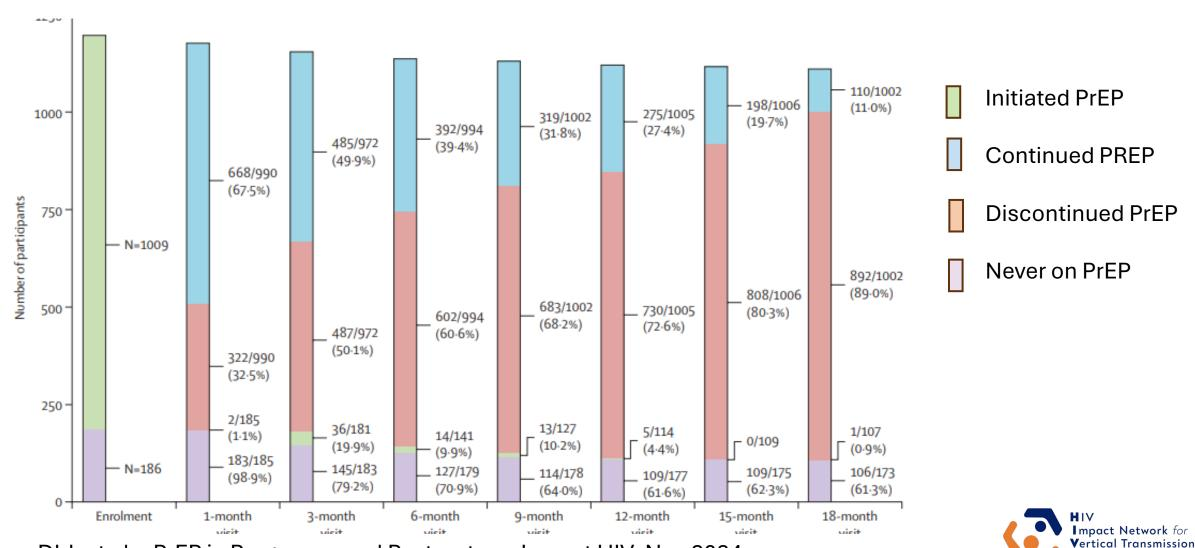
	Universal PrEP N=2250	Targeted PrEP N=2197
New maternal infections	7	9
HIV incidence	0.31/100 py	0.38/100 py
Appropriate PrEP decision	68.2%	59.1%
PrEP acceptance amongst women at increased risk	31.7%	27.4%
Mean duration of PrEP use	8.6 months	9.0 months





PrEP Persistence in PBFW Remains a Challenge

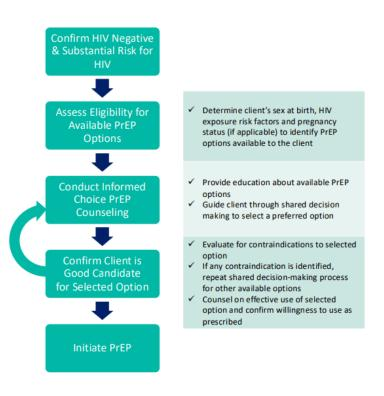
Cascade of Oral PrEP use in PBFW in Cape Town, South Africa (2018-2023)

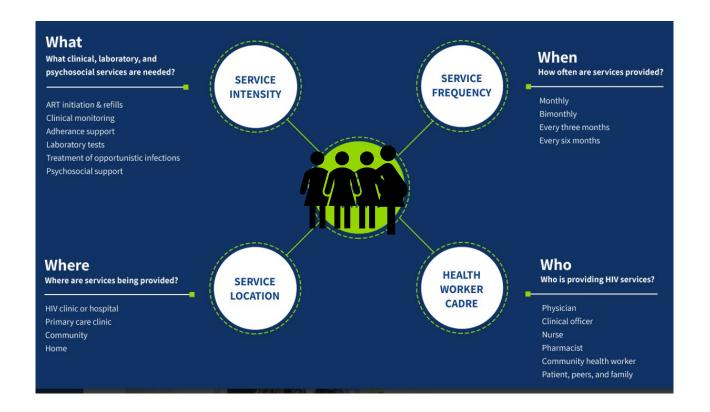


Davey DLJ, et al., PrEP in Pregnancy and Postpartum, Lancet HIV: Nov, 2024

Offer Choice and Demedicalize PrEP to Increase Access

Informed Choice Counseling at PrEP Initiation





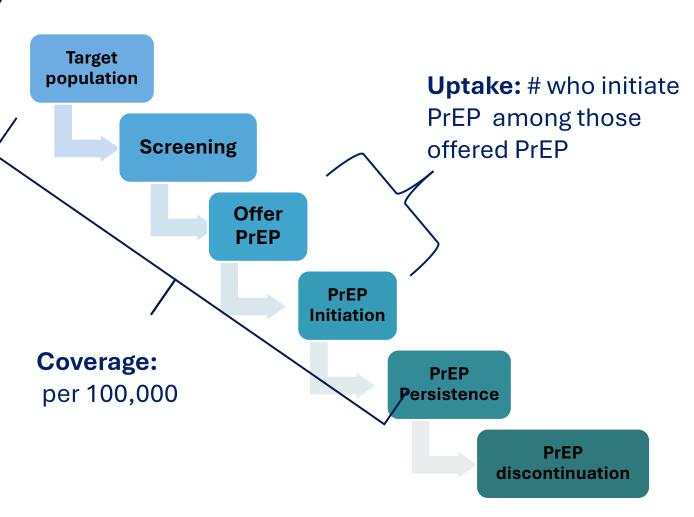






Data on PrEP Uptake and Persistence in PBFW is Limited

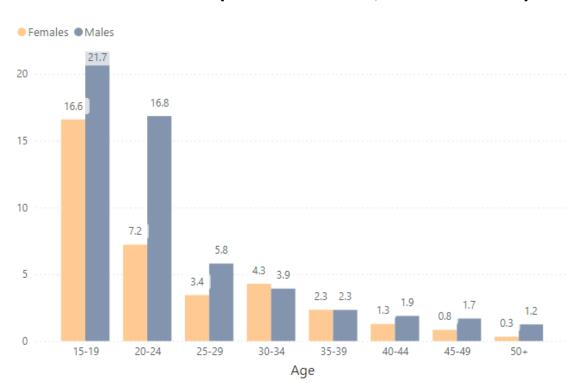
PrEP Cascade to track uptake and persistence



PrEP to Need Ratio (PNR)
= Number of PrEP users
Number of new HIV diagnoses

Higher number means better PrEP

PrEP to Need Ratio (ICAP INSIGHT, Oct 23-Jul 24)



Summary



 Address policies, scale-up plan for introduction of new modalities and budget



Maintain supply chain and commodities



Promote informed choice to increase uptake and demand



• Ensure person centered differentiated service delivery



• Improve monitoring and data use



Thank You!





